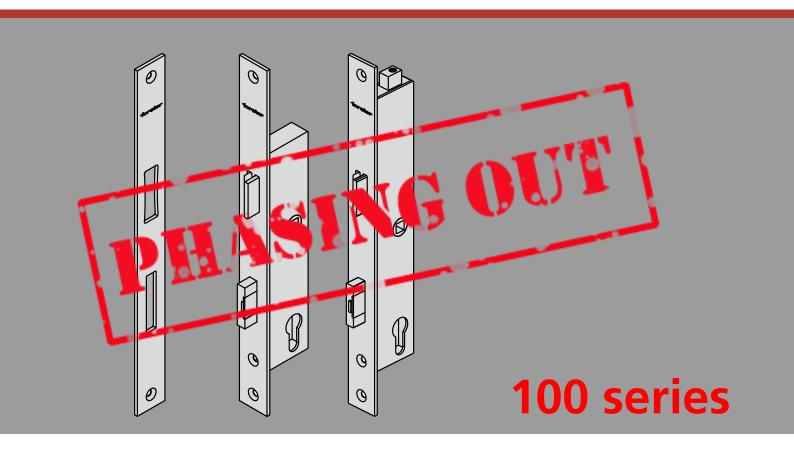


Official phasing out of lock series 100







The lock series 200 was officially launched by Forster in July 2019. Additional features such as self-locking or handle-controlled locks offer added application possibilities compared to the 100 series. In addition, simply changing the DIN direction and panic direction on the lock has allowed the number of lock variants to be reduced.

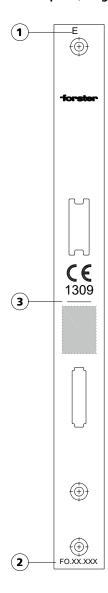
Availability of the 100 series has been limited for some time due to reduced stock levels. After a transitional period of almost four years from the 100 series to the 200 series, the old lock series 100 will be officially discontinued by Forster **as of 30.06.2023**. Below you will find further information regarding the interchangeability and availability of the 100 series.

Features of the lock series 200

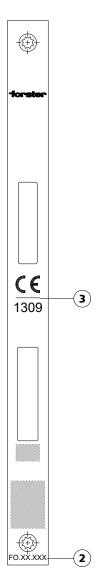
In order to be able to determine which components belong to the respective lock series, there are some external characteristics that show the difference. These are most visible when looking at the lock series 200. The face plates of the single mortise lock and opposite lock anti-panic-version have the following new features and characteristics that the 100 series does not have.

Face plate, single mortise lock

Face plate, opposite lock anti-panic-version



- Schliessfunktion /
 Fonction de fermeture /
 Locking function
 W, L+W, E, D, B, EDS
- Q Gruppenartikelnummer / Numéro de la groupe d'articles Group article number z.B. / par ex. / e.g. FO 14.162
- Strich zur Kennzeichnung Nussmitte / Ligne de marquage du centre de la fouillot carrée / Line for marking square follower centre



05/2023



05/2023

General replacement 100 series & 200 series

Old and new lock series are not compliant and a general replacement is not possible.

As 100 series locks have the same mounting and operating distances as 200 series locks, the locks would generally be interchangeable. However, functionality is no longer guaranteed in conjunction with the accessories. Therefore, all accessories must be replaced when changing a 100 series component to the 200 series. Only then can perfect functionality be ensured. Anti-panic touch-bars compliant with EN 1125 are also affected by the replacement.

However, compliant handles of the 100 series are also suitable for use with the 200 series.

Further availability of 100 series for spare parts

The supply of spare parts for 100 series components is expected to be maintained in cooperation with suppliers and partners until the year 2032. This does not apply to the keeps and locking recesses, whereby these components are generally subject to low wear and tear. The following table lists the components with critical availability in detail:

Article no.	Designation
907001	Keep for mortise lock
907003	Keep for roller latch lock
907023	Keep for mortise lock
907038	Keep for electric opener eff eff 14, 142, 1422, vertical
907039	Keep for electric opener eff eff 14S, horizontal
907051	Upper locking recess
907060	Lower locking recess
917005	Upper keep
917023	Locking recess (rod)
917024	Locking recess (latch)
917028	Upper keep
927011	Upper keep
927012	Upper keep
927026	Locking recess (latch)
927027	Locking recess (rod)
947018	Upper keep
947023	Keep for mortise lock
947024	Upper keep
957011	Keep for electric opener IST, vertical
957012	Keep for electric opener effeff 142x, horizontal DIN left
957013	Keep for electric opener effeff 142x, horizontal DIN right
957014	Keep for electric opener IST, horizontal
957016	Keep for electric opener effeff 142x, vertical DIN left
957017	Keep for electric opener effeff 142x, vertical DIN right
957020	Keep for electric opener effeff 141, 131, vertical DIN left
957021	Keep for electric opener effeff 141, 131, vertical DIN right
957022	Keep for electric opener effeff 331, Dorma TV50x, horizontal
957023	Keep for electric opener effeff 141, 131, horizontal DIN left
957024	Keep for electric opener effeff 141, 131, horizontal DIN right
957028	Keep for electric opener IST, eff eff 118 Profix 2, vertical
957029	Keep for electric opener IST, horizontal
957030	Keep for electric opener effeff 142x, 143, 118x, Dorma 442, vertical DIN left
957031	Keep for electric opener effeff 142x, 143, 118x, Dorma 442, vertical DIN right
957032	Keep for electric opener effeff 142x, 143, 118x, Dorma 442, horizontal DIN left
957033	Keep for electric opener effeff 142x, 143, 118x, Dorma 442, horizontal DIN right
957034	Keep for electric opener effeff 141, 131, vertical DIN right
957035	Keep for electric opener effeff 141, 131, vertical DIN left
957036	Keep for electric opener effeff 141, 131, vertical DIN right
957037	Keep for electric opener effeff 141, 131, vertical DIN left
957038	Keep for electric opener effeff 331, Dorma TV50x



The following articles are still available as part of spare parts deliveries:

Article no.	Designation
907052	Top latch
907055	Spring-loaded safety catch
907057	Bottom locking piece
907212	Panic lock PC, DIN right, DM35, function D, with AL, double-leaf
907213	Panic lock PC, DIN left, DM35, function D, with AL, double-leaf
907214	Panic lock RC, DIN right, DM35, function D, with AL, double-leaf
907215	Panic lock RC, DIN left, DM35, function D, with AL, double-leaf
907216	Panic lock PC, DIN right, DM35, function D, single-leaf
907217	Panic lock PC, DIN left, DM35, function D, single-leaf
907218	Panic lock RC, DIN right, DM35, function D, single-leaf
907219	Panic lock RC, DIN left, DM35, function D, single-leaf
907220	Lock PC, DIN left, DM35, function W
907221	Lock PC, DIN right, DM35, function W
907222	Lock RC, DIN left, DM35, function W
907223	Lock RC, DIN right, DM35, function W
907224	Panic lock PC, DIN left, DM35, function E, single-leaf
907225	Panic lock PC, DIN right, DM35, function E, single-leaf
907226	Panic lock RC, DIN left, DM35, function E, single-leaf
907227	Panic lock RC, DIN right, DM35, function E, single-leaf
907228	Panic lock PC, DIN left, DM35, function B, single-leaf
907229	Panic lock PC, DIN right, DM35, function B, single-leaf
907230	Panic lock RC, DIN left, DM35, function B, single-leaf
907231	Panic lock RC, DIN right, DM35, function B, single-leaf
907232	Lock PC, DIN left, DM35, function L+W, with AL
907233	Lock PC, DIN right, DM35, function L+W, with AL
907234	Lock RC, DIN left, DM35, function L+W, with AL
907235	Lock RC, DIN right, DM35, function L+W, with AL
907236	Panic lock PC, DIN left, DM35, function E, with AL, single-leaf
907237	Panic lock PC, DIN right, DM35, function E, with AL, single-leaf
907238	Panic lock RC, DIN left, DM35, function E, with AL, single-leaf
907239	Panic lock RC, DIN right, DM35, function E, with AL, single-leaf
907240	Panic lock PC, DIN left, DM35, function B, with AL, single-leaf
907241	Panic lock PC, DIN right, DM35, function B, with AL, single-leaf
907242	Panic lock RC, DIN left, DM35, function B, with AL, single-leaf
907243	Panic lock RC, DIN right, DM35, function B, with AL, single-leaf
907244	Lock PC, DIN left, DM35, function W
907245	Lock RC, DIN left, DM35, function W
907249	Panic lock PC, DIN left, DM35, function E, double-leaf
907250	Panic lock PC, DIN right, DM35, function E, double-leaf
907251	Panic lock RC, DIN left, DM35, function E, double-leaf
907252	Panic lock RC, DIN right, DM35, function E, double-leaf
907253	Panic lock PC, DIN left, DM35, function B, double-leaf
907254	Panic lock PC, DIN right, DM35, function B, double-leaf
907255	Panic lock RC, DIN left, DM35, function B, double-leaf
907256	Panic lock RC, DIN right, DM35, function B, double-leaf
907257	Panic lock PC, DIN left, DM35, function E, with AL, double-leaf
907258	Panic lock PC, DIN right, DM35, function E, with AL, double-leaf
907259	Panic lock RC, DIN left, DM35, function E, with AL, double-leaf
907260	Panic lock RC, DIN right, DM35, function E, with AL, double-leaf



907261	Panic lock PC, DIN left, DM35, function B, with AL, double-leaf
907262	Panic lock PC, DIN right, DM35, function B, with AL, double-leaf
907263	Panic lock RC, DIN left, DM35, function B, with AL, double-leaf
907264	Panic lock RC, DIN right, DM35, function B, with AL, double-leaf
907267	Roller latch lock PC, DM35
907268	Roller latch lock RC, DM35
907291	Opposite lock anti-panic-version, DM30
907294	Anti-panic touch-bar, opening leaf, 650-799 mm
907295	Anti-panic touch-bar, opening leaf, 800-950 mm
907296	Anti-panic touch-bar, opening leaf, 951-1100 mm
907297	Anti-panic touch-bar, opening leaf, 1001-1250 mm
907368	Anti-panic touch-bar, fixed leaf, 650-799 mm
907369	Anti-panic touch-bar, fixed leaf, 800-950 mm
907370	Anti-panic touch-bar, fixed leaf, 951-1100 mm
907371	Anti-panic touch-bar, fixed leaf, 1001-1250 mm
907402	Panic lock PC, DIN right, DM35, function D, single-leaf
907403	Panic lock PC, DIN left, DM35, function D, single-leaf
907410	Panic lock PC, DIN right, DM35, function D, double-leaf
907411	Panic lock PC, DIN left, DM35, function D, double-leaf
907420	Panic lock RC, DIN right, DM35, function D, single-leaf
907421	Panic lock RC, DIN left, DM35, function D, single-leaf
907430	Panic lock RC, DIN right, DM35, function D, double-leaf
907431	Panic lock RC, DIN left, DM35, function D, double-leaf
907436	Opposite lock anti-panic-version, DM35
907439	Opposite lock anti-panic-version with electric opener, DIN right, DM35
907440	Opposite lock anti-panic-version with electric opener, DIN left, DM35
907441	Opposite lock anti-panic-version with electric opener, DIN right, DM35
907442	Opposite lock anti-panic-version with electric opener, DIN left, DM35
907443	Lock PC, DIN left/right, DM35, function W
907444	Lock RC, DIN left/right, DM35, function W
907445	Panic lock PC, DIN left/right, DM35, function E, single-leaf
907446	Panic lock RC, DIN left/right, DM35, function E, single-leaf
907447	Panic lock PC, DIN left/right, DM35, function E, double-leaf
907448	Panic lock RC, DIN left/right, DM35, function E, double-leaf
917012	Bolt guide for latch
•	•

If necessary, you should ask your representative about the availability of the components listed above. Alternative options need to be considered on a case-by-case basis, whereby your representative should be consulted by Forster.

For general information on the interchangeability of the 100 series and 200 series, please refer to the section "General replacement 100 series & 200 series".

Prices and delivery times will also change with the start of the official spare parts phase **from 30.06.2023**. For more information, please contact your representative.

05/2023



Series 100 fittings are also no longer relevant for the supply of spare parts and are only available until **30.06.2023** (while stocks last). The following sets can then no longer be purchased:

Article no.	Designation
947700	Additional lock set fuego light EI30/EI60
947728	Set with lock 907228
947729	Set with lock 907229
947730	Set with lock 907230
947731	Set with lock 907231
947732	Set with lock 907232 and additional lock 947700
947733	Set with lock 907233 and additional lock 947700
947734	Set with lock 907234 and additional lock 947700
947735	Set with lock 907235 and additional lock 947700
947736	Set with lock 907236 and additional lock 947700
947737	Set with lock 907237 and additional lock 947700
947738	Set with lock 907238 and additional lock 947700
947739	Set with lock 907239 and additional lock 947700
947740	Set with lock 907240 and additional lock 947700
947741	Set with lock 907241 and additional lock 947700
947742	Set with lock 907242 and additional lock 947700
947743	Set with lock 907243 and additional lock 947700
947750	Set with lock 907443
947751	Set with lock 907444
947752	Set with lock 907445
947753	Set with lock 907446
907701	Set with lock 907244
907702	Set with lock 907245
907720	Set with lock 907220
907721	Set with lock 907221
907722	Set with lock 907222
907723	Set with lock 907223
907728	Set with lock 907228
907729	Set with lock 907229
907730	Set with lock 907230
907731	Set with lock 907231
907732	Set with lock 907268
907733	Set with lock 907267
917700	Additional lock set presto
917732	Set with lock 907232 and additional lock 917700
917733	Set with lock 907233 and additional lock 917700
917734	Set with lock 907234 and additional lock 917700
917735	Set with lock 907235 and additional lock 917700
917736	Set with lock 907236 and additional lock 917700
917737	Set with lock 907237 and additional lock 917700
917738	Set with lock 907238 and additional lock 917700
917739	Set with lock 907239 and additional lock 917700
917740	Set with lock 907240 and additional lock 917700
917741	Set with lock 907241 and additional lock 917700
917742	Set with lock 907242 and additional lock 917700
917743	Set with lock 907243 and additional lock 917700

www.forster-profile.ch



Processing documentation fuego light & presto series 100

The fuego light & presto processing folders for the 100 series are available on the homepage **until 30.06.2023** and can be downloaded. The documentation is then archived and can only be obtained from your representative upon request. The documentation remains in its current version and is no longer updated.

05/2023